

Results Software Release Notes

July 2019

New measure frequency
New page layout in Presentation
Ability to delete a project
New admin/power user dashboards

The Results Management System™ and Results Software™ | The Power to Improve



Announcing our July Release

We are excited to share with you our latest upgrade to Results Software. Our latest release has the following enhancements

- New measure frequency options
- New page layout in Presentation
- Ability to delete a project
- New admin/power user dashboards

Measure Frequency

We have had several clients request additional measure frequency options. We listened and added the following options to report on data:

- Every six months
- Every two years
- Every five years

For those curious on the longer term measures are often ones in health care that are collected and reported by outside organizations. They are helpful to have on dashboards as they are often related to specific initiative's and/or programs underway.

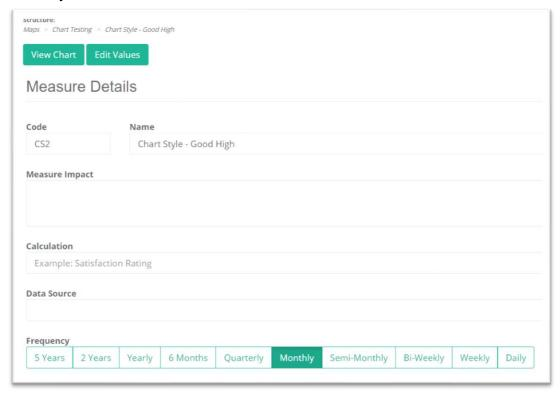


Figure 1: Additional frequency options - 5 Years, 2 Years, and 6 Months

Presentations - Additional layout

Our clients requested an additional layout, so they could incorporate additional horizontal images or charts. Included this release is a new image option that allows a horizontal footprint with a small text box below it that will allow two lines of text set at a 16 point font.

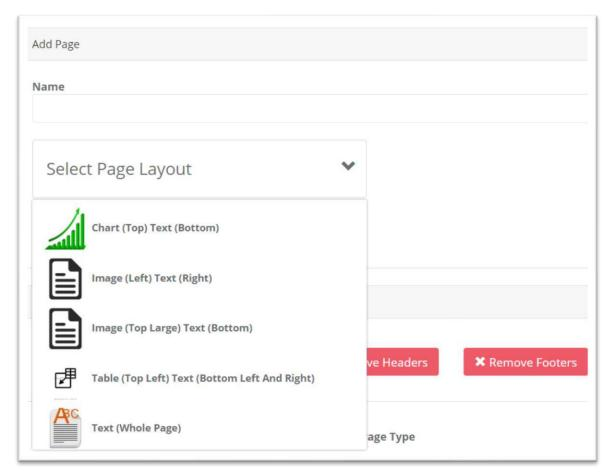


Figure 2: Additional layout option - Image (Top Large) Text (Bottom)

Projects - Now can delete

Our original thinking was that most organizations would prefer archiving projects vs deleting them. What we did not anticipate is that it users like to practice using the functionality and when done the best option is to delete the training projects. Administrator or project owner can now delete the project.

June 2019 Release

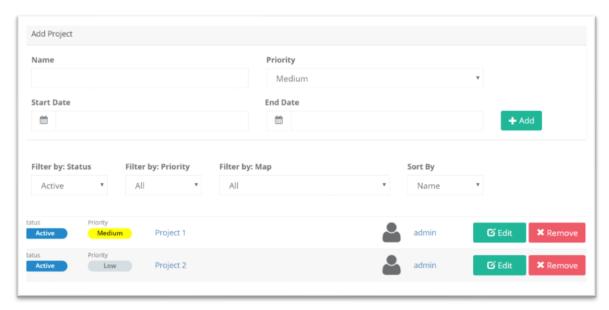


Figure 3: You can now delete a project via the project landing page if you have admin rights or if you own the project

Administrator/Power User Reports

We wanted to give your RESULTS administrator and Power Users more information about their user base and their activity level. Administrators and Power Users can now have custom dashboards. We have two sample dashboards to get you started. The first dashboard gives you information about who is logging in and how often. The second dashboard allows you to see who is set up as RESULTS users in your organization. You can filter, sort, and export the information including their email addresses allowing you to quickly send out important information to your user base. We encourage our Administrators and Power Users to think through what additional dashboards would provide the information they need in being more effective in their role. Contact Chris Barker with your requests.

Our Ask of You

Our ask of you remains the same as in the past. Please continue to send in your requests and comments. It greatly informs how we prioritize our enhancements to RESULTS.

Please reach out to Chris Barker (cbarker@massingenuity.com), Results Software Product Manager to schedule a private training session on